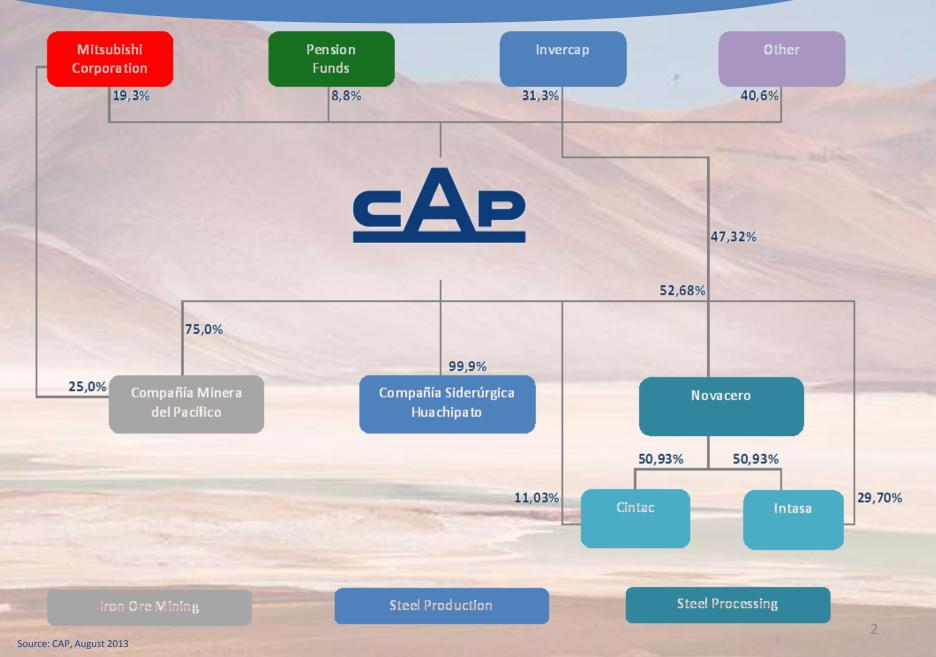


Corporate structure

сАр



Iron ore mining



Los Colorados Mine, Huasco, Chile

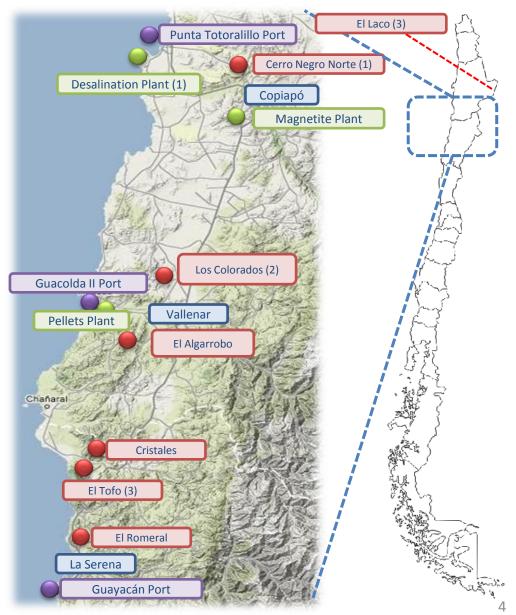
Iron ore mining operations



The mining company has three different and independent areas of operation in the north of Chile, located around the cities of La Serena, Vallenar and Copiapó:



(1) Under construction(2) Expansion start-up(3) Under evaluation



Resources and reserves of magnetite ore



Mine / Deposit	Total Minera	l Resources (1)	Reserves (2)		
	MTM	Grade (% Fe)	МТМ	Grade (% Fe)	
Existing operations					
Los Colorados (under expansion)	986	34,8%	244	46,4%	
El Romeral	459	28,3%	105	30,2%	
El Algarrobo	133	45,9%	46	49,3%	
Hierro Atacama I - Candelaria (3)	268	10,0%	268	10,0%	
Projects under construction					
Cerro Negro Norte	377	32,8%	189	36,5%	
Reserves for future development					
Tofo District	1.671	26,0%	690	28,7%	
El Laco	734	49,2%	376	56,7%	
El Algarrobo District	590	32,8%	118	35,5%	
Cristales	149	32,0%	2	57,3%	
Total	5.367	32,1%	2.040	35,2%	

Source: CAP

• As a result of continued exploration campaigns, iron ore resources have increased progressively over the years. The company continues with its drilling strategy.

• Current resources would allow for a potential production of over 40 million MT per year

(1) Those minerals measured on a geological ore content feasible of being mined. (2) Those minerals measured on a geological content feasible of being mined economically. (3) CMP has the contract for processing the tailings of the Candelaria copper mine.

Note: Tonnages and grades of Fe are estimated by CAP's Mineria specialized professionals. The information presented, to comply with Chilean law 20.235, is currently under certification process by independent professionals in mining resources and reserves. The referred process will take approximately three years, starting on 2012, to be completed.

Development program underway











Los Colorados (brownfield expansion)

- Current production: 5.2 million tonnes / Pellets and pellet feed
- Projected increase: 2.0 million tonnes / Pellet Feed
- Currently under start-up process
- CAPEX: US\$ 438 million

Cerro Negro Norte (greenfield expansion)

- Production: 4.0 million tonnes / Pellet feed
- Under construction and estimated production start-up February 2014
- CAPEX: US\$ 959 million

Romeral Phase V

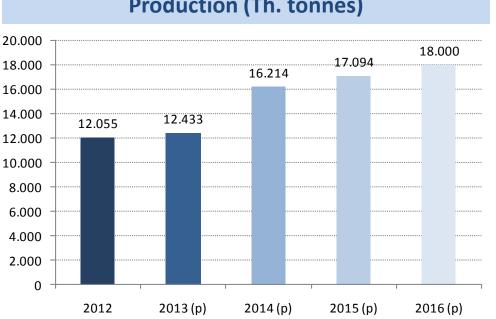
- 14-years mine life extension
- Under construction and estimated start-up 1S 2014
- CAPEX: US\$ 198 million

Desalination Plant

- Capacity up to 600 lt/s
- 400 lt/s under construction and estimated start-up 4Q 2013
- CAPEX: US\$ 360 million

Iron ore production ramp-up



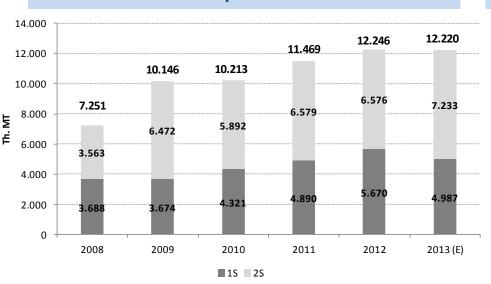


Production (Th. tonnes)

- In 2012 the average cash cost per ton was US\$ 48,76 (FOB) Ο
- Financing of existing expansion projects mainly through internal cash generation Ο
- Construction of a Desalination Plant (up to 600 lt/s) will cover water needs of Cerro Negro Norte mine and Ο third parties mining operations in the zone
- Investment in exploration will continue to improve knowledge of our mining property for future Ο development and growth

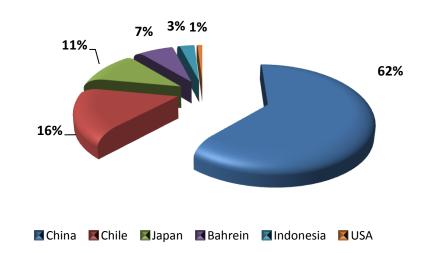
Shipments and markets



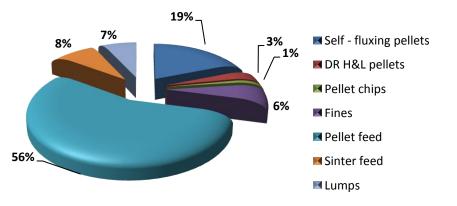


Shipments

Shipments by markets and products June 2013



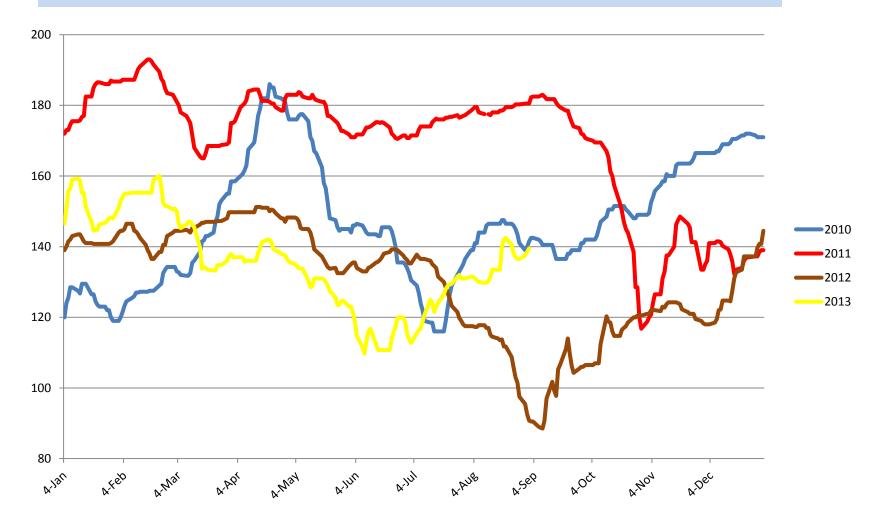




Iron ore spot prices

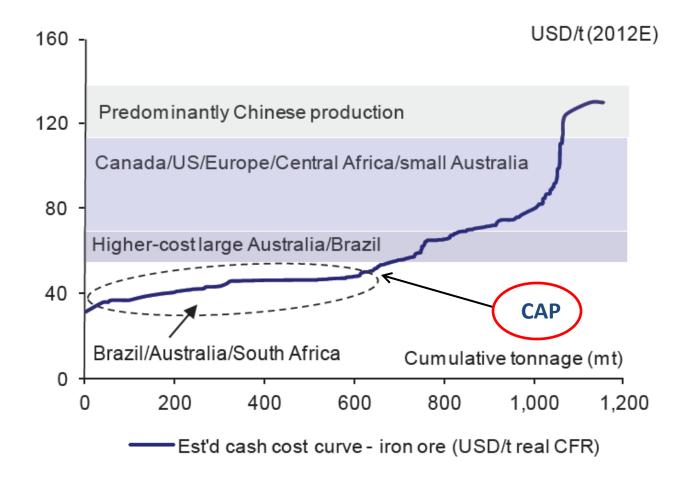


Iron ore Fines 62% CFR North China (US\$/t)



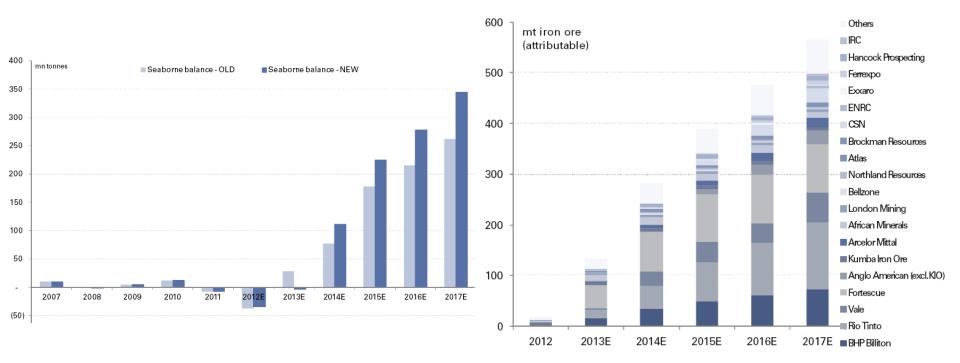
Iron ore cash cost curve







68% (381 million MT) of total potential capacity addition comes from the Big 4 (Rio Tinto, Vale, BHP Billiton and Fortescue)



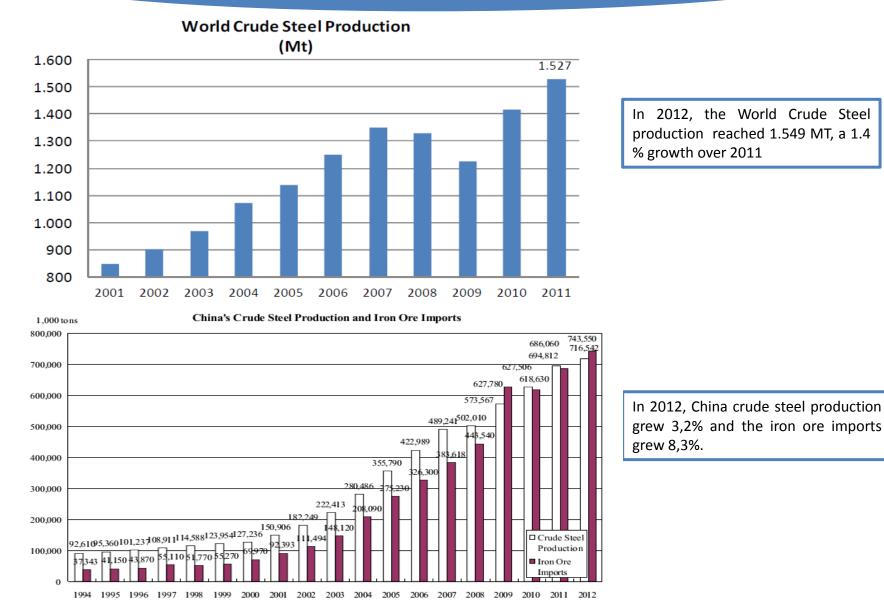
Steel production



Huachipato, Talcahuano, Chile

Growing world steel and China's production

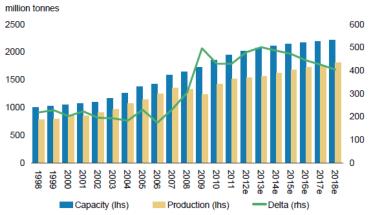




Global steel overcapacity and utilization rates



Steel capacity additions over the last couple of years



 ${\rm e}$ = Morgan Stanley Research estimates Source: CRU, Company Data, Morgan Stanley Research

 As a result of the financial crisis started in 2008 and as a consequence of the above, nowadays the global steel market has approximately 24% of idle capacity • Uninterrupted investment in construction of new steel mills, particularly in China

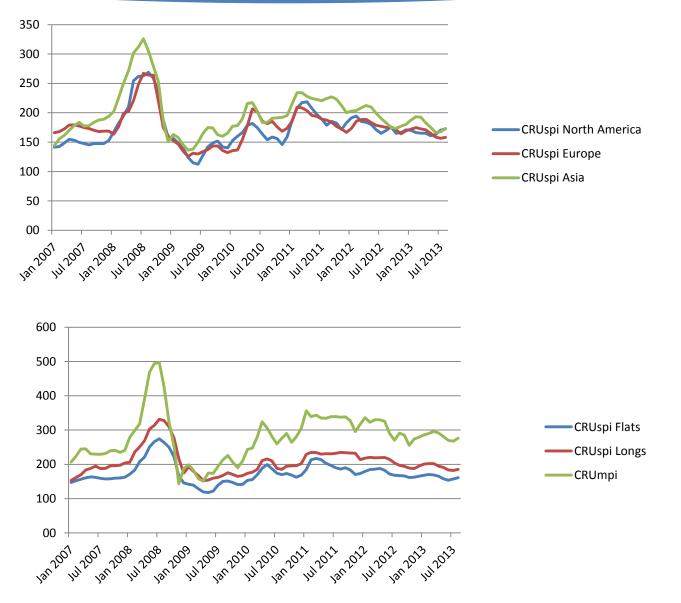
Estimated utilization rates by region (2013e)

	2013e
EU (27)	69.3%
Other Europe	74.8%
CIS	73.8%
NAFTA	79.7%
Central/South America	72.9%
China	76.7%
Japan	84.9%
India	84.4%
South Korea	84.3%
Other Asia/Pacific	55.0%
Global utilization rate	75.8%
Source: CDLL Morgan Stapley Desearch estimates	

Source: CRU, Morgan Stanley Research estimates


Evolution of steel prices

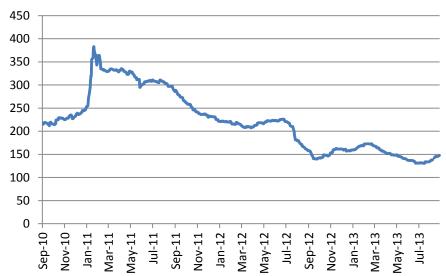


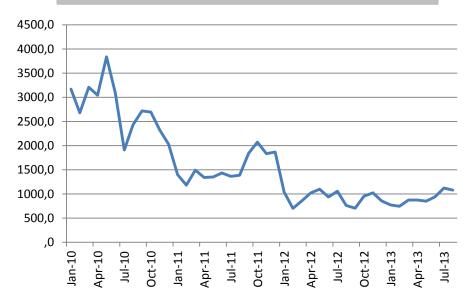


Evolution of key raw materials







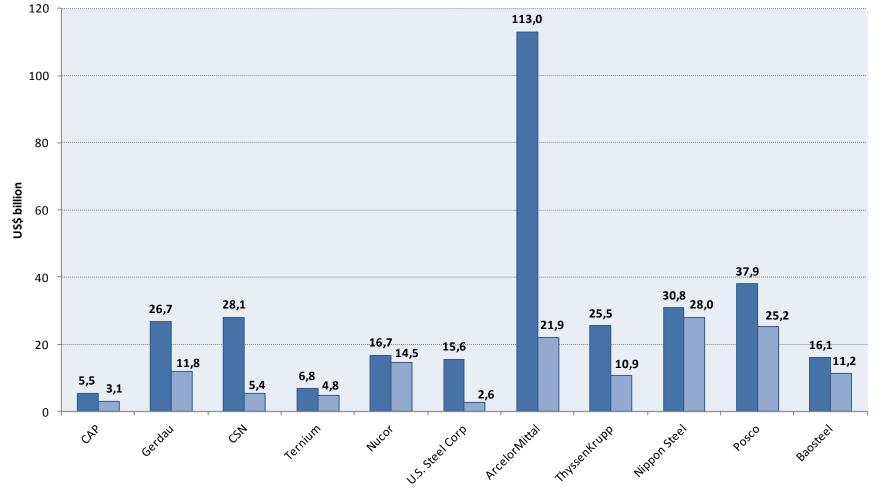


Baltic Dry Index

Source: CAP and The Baltic Exchange, August 2013

Market cap of global steel players

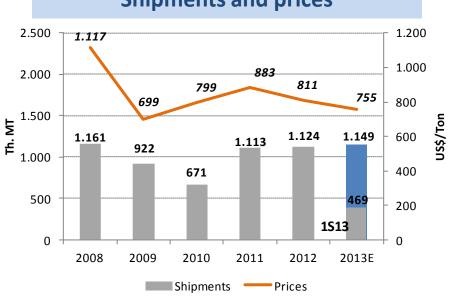




■8/28/2008 ■8/28/2013

Steel production

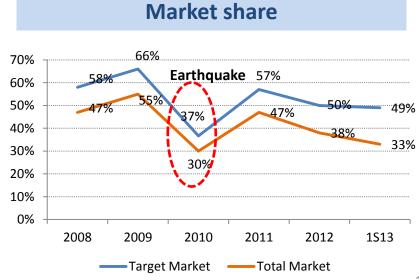




Shipments and prices

- The company has historically mantained a market share above 50% in its target market
- However, due to the growth in the domestic steel market and strong imports competition, it has reduced its percentage in the total steel market to a level close to 40%

- The largest steel producer in Chile
- 1.45 million tons of annual liquid steel production capacity
- Strong long term commercial relations with customers in Chile
- Product mix in 2012: 64% long, 36% flat



Steel production strategy



- 1.45 million tons of liquid steel capacity with two blast furnaces
- Reorientation of production strategy to long steel products to cover the demand of construction and mining sectors in Chile
- Reorganization of the plant to produce with one blast furnace only, at a capacity of approximately 700 thousand tons, which would be initially complemented with long steel imports
- As a consequence, the company is implementing a strong adjustment in its industrial processes and workforce
- CAP expects to achieve cash flow neutrality over the next quarters and in the long term foresees a structural global adjustment to reach supply demand balance
- Thus, it contemplates to start again its second blast furnace to produce long steel products

Steel processing

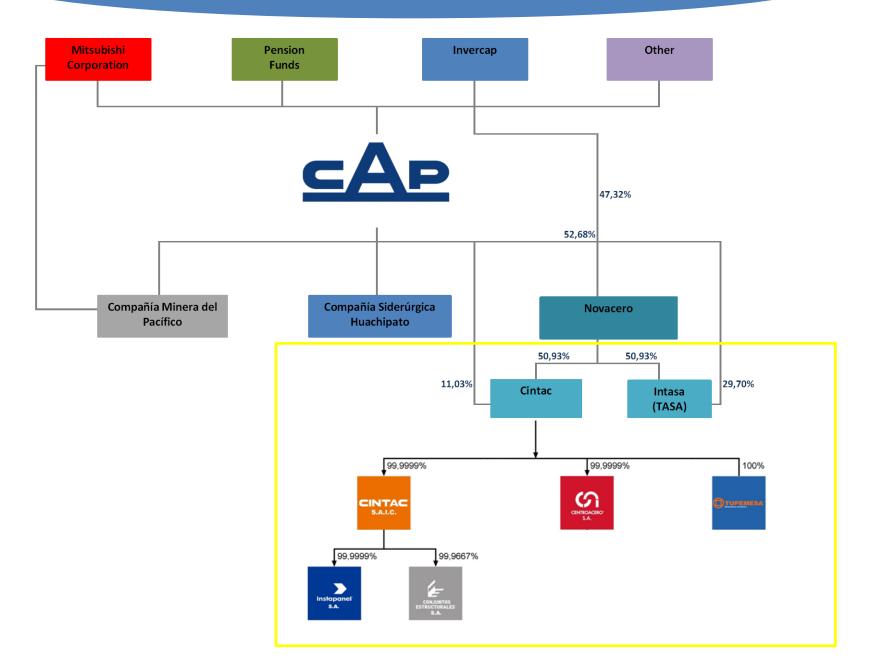




Strip center, Santiago, Chile

Steel processing structure

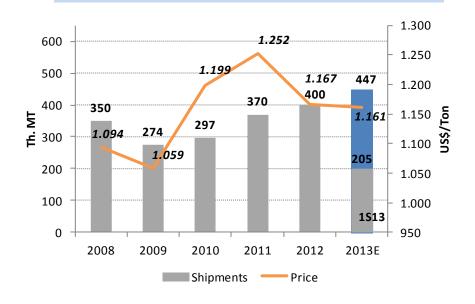




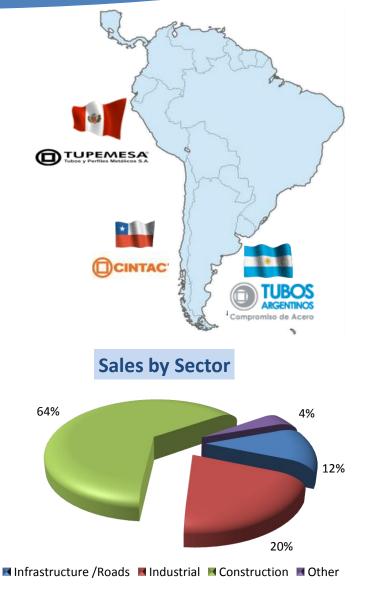
Steel processing



- Creates value-added solutions for the construction, industry and infrastructure sectors in Chile, Peru and Argentina
- Chile is Latinamerica's most advanced user of steel in construction
- Seeks to promote steel consumption



Shipments and prices



Financial Performance

11.26

AN



enersis endesa 🔤 💌

ACCIONES MÁS TRANSADAS

 Σ

CSAV

60

CAPI

CCU

Financial evolution

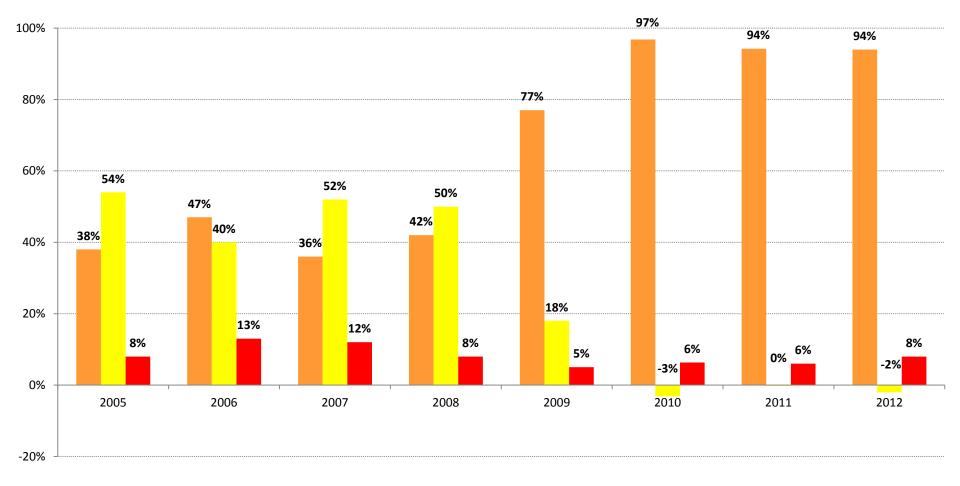
USD Million	2008	2009	2010	2011	2012	1513
Sales	1.972	1.375	1.994	2.787	2.470	1.058
EBITDA	534	128	740	1.184	764	295
EBITDA Margin	27,1%	9,3%	37,1%	42,5%	30,9%	27,9%
Net Income	291	25	590	442	231	82*
Cash	379	393	981	883	711	554
Gross Financial debt	880	907	1.001	628	719	780
Net Financial debt	501	514	20	-255	8	226
Net Financial Debt /EBITDA	0,94	4,01	0,03	-0,22	0,01	0,77
Сарех	161	142	207	282	777	507**

* Includes a provision for US\$ 13.6 million, net of deferred taxes

**Expected CAPEX for approximately US\$ 1,1 billion in 2013

EBITDA contribution by business





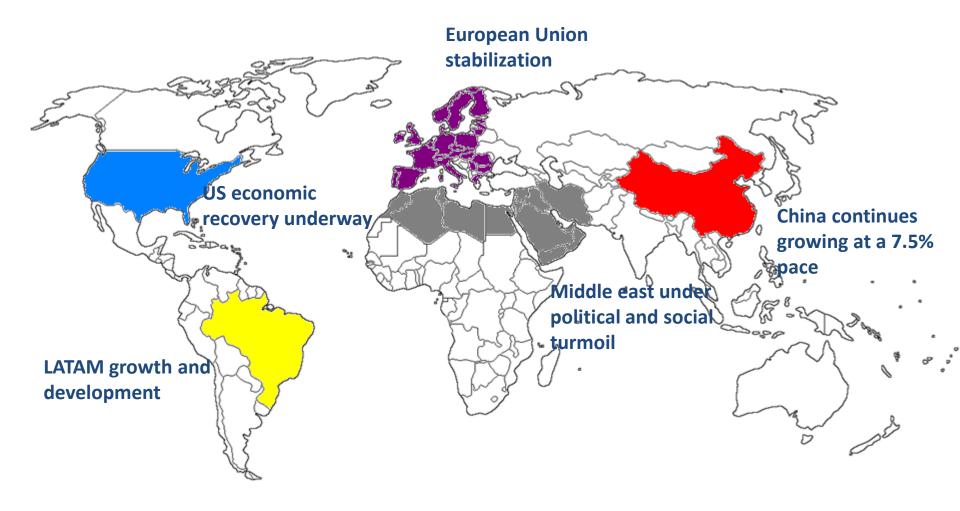
■ Iron ■ Steel ■ Steel Processing

Global Overview



Areas to watch

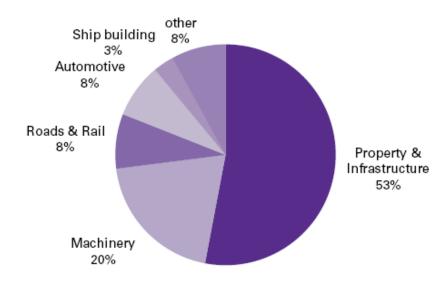




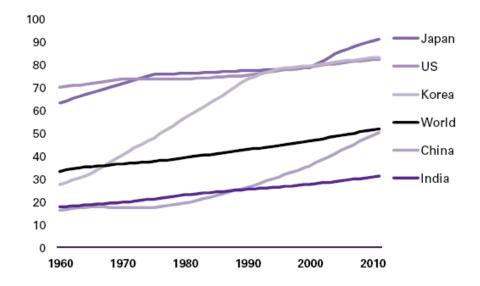
Urbanization in China



China steel consumption by end use



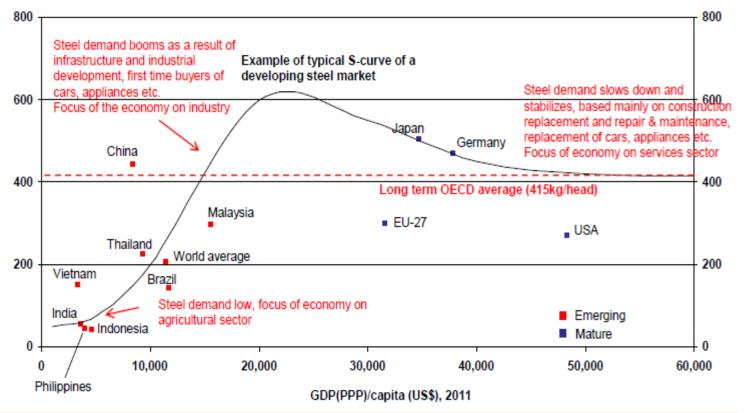
Urban population (% of total)



Sustained growth of steel consumption



Finished steel consumption/capita (kg), 2010



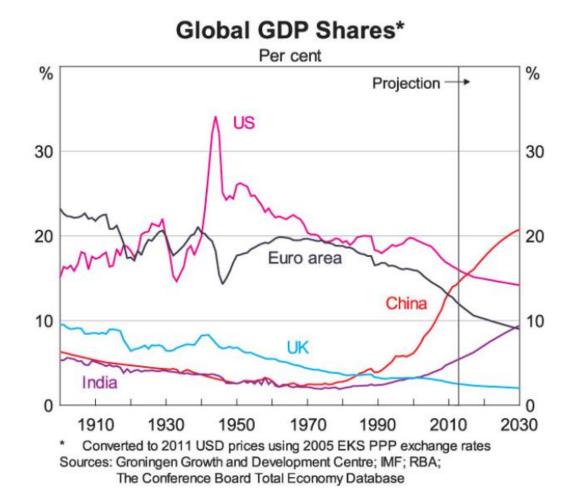
Source: WSA, CIA, Tata Steel Construction Centre NL, SteelConsult

February 2013

Potential participation of China in the global economic



activity



Conclusions



Mining

- Final stages of its expansion efforts in Los Colorados and Cerro Negro Norte to reach 18 million tons capacity
- Further expansion to 30 40 million tonnes possible through iron ore development projects currently under consideration

Steel Production

- Demand for long steel in Chile exceeds that for flat steel, due to the dynamism in construction and mining industries
- Optimization of its steel production capabilities, through a reorientation towards long steels
- Operational focus in cost efficiency to reach neutral cash flow performance
- Main goal is to serve the domestic market with tonnages of CAP's own steel and/or alternatively imported material

Steel Processing

- Main focus is to supply the construction, industry and infrastructure sectors
- Chile is Latin America's most advanced user of steel in construction
- Operating at full capacity in Chile since 2010, following the country's GDP and growth focus in Peru

Strong financial position provides viability to growth objectives



This information material may include certain forward-looking statements and projections provided by CAP S.A. (the "Company") with respect to the financial condition, results of operations, cash flows, plans, objectives, future performance, and business of the Company. Any such statements and projections reflect various estimates and assumptions by the Company concerning anticipated results and are based on the Company's expectations and beliefs concerning future events and, therefore, involve risks and uncertainties. Such statements and projections are neither predictions nor guarantees of future events or circumstances, which may never occur, and actual results may differ materially from those contemplated (expressed or implied) by such forward-looking statements and projections. No representations or warranties are made by the Company or any of its affiliates as to the accuracy of any such statements or projections. Whether or not any such forward looking-statements or projections are in fact achieved will depend upon future events, some of which are not within the control of the Company. Accordingly, the recipient of this material should not place undue reliance on such statements. Any such statements and projections speak only as of the date on which they are made, and the Company does not undertake any obligation, and expressly disclaims any obligation, to update or revise any such statements or projections as a result of new information, future events, or otherwise

www.cap.cl

